

# Performance by practice area

Lisa Coombes, Director of Psychometrics and Assessment Development, Kaplan

## Performance by practice area



- Each assessment has common areas
  - Based on the assessment blueprint
  - Outline the range and scope of the assessment

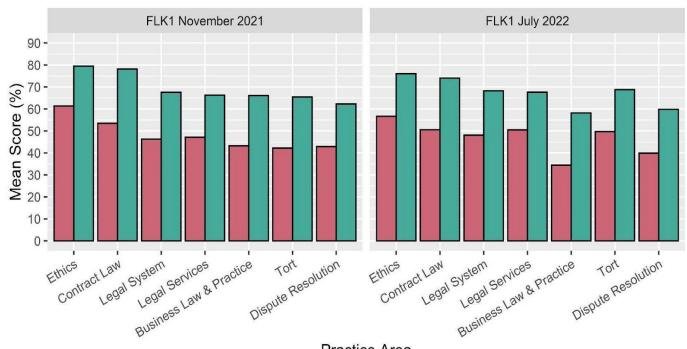
These are grouped and analysed together

 We publish information on performance after each assessment, for both SQE1 and SQE2



- High scores observed in Ethics
  - (69% and 73.4%)
- And in Contract Law
  - (65.5% and 70%)
- Low scores observed for Business Law & Practice
  - (49.6% and 58.5%)
- And in Dispute Resolution
  - (52.6% and 55.8%)





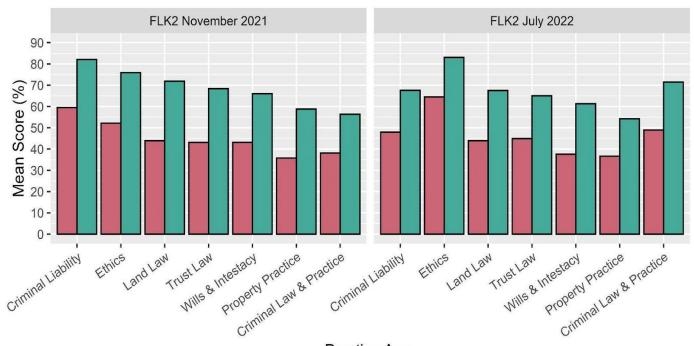
Practice Area

Result Fail Pass



- High scores observed in Ethics
  - (65.1% and 74.8%)
- And in Criminal Liability
  - (58.8% and 71.8%)
- Low scores observed for Property Practice
  - (46.4% and 48.3%)
- And in Wills & Intestacy
  - (50.7% and 55.6%)



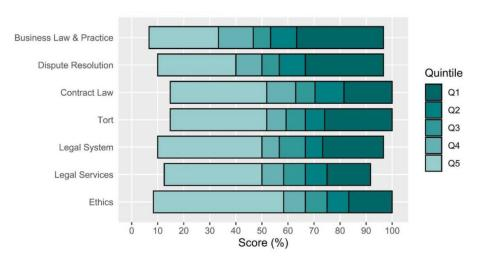


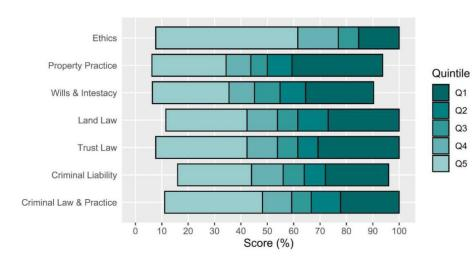
Practice Area

Result Fail Pass

# SQE1 – Quintile Plots (Jul 22)







### SQE2



- High scores observed in:
  - Legal Research Dispute Resolution (85.0%)
  - Advocacy Criminal Litigation (78.5%)
  - Case and Matter Analysis Business (78.3%)

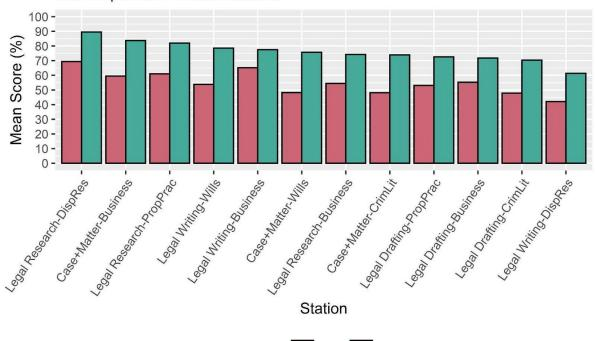
9 scored above 70% incl all four oral stns

 Lowest mean score Legal Writing - Dispute Resolution (57.0%) which was the only mean score below 60%

## SQE2 – April22 written stns







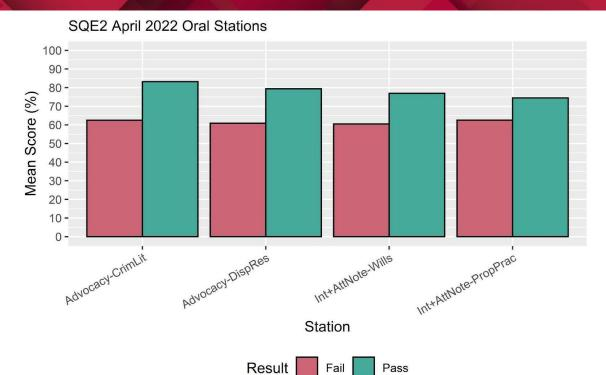
Result

Fail

**Pass** 

## SQE2 – April22 oral stns





### SQE2

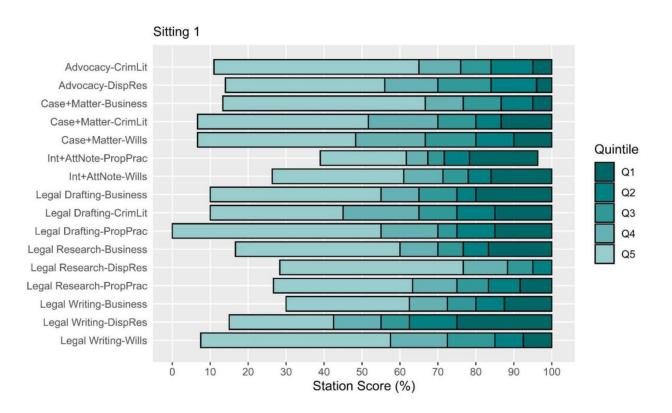


 Within each of the five practice areas there is a range of mean scores

Failing mean scores follow different pattern to the passing candidates

# SQE2 – Quintile Plots (Sitting 1)





#### Conclusions



- Detailed analysis made available post-test
- Provides insight into which areas are performing well and which are not
- This can help guide revision practice and show effectiveness of interventions

More tests = more data = stronger interpretations